

Technical Datasheet

1 Key Features

- Works with Wiliot®
 - O Up to +30 dBm 900 MHz band energizing signal
 - O Up to +20 dBm 2.4 GHz band energizing signal
 - BLE beacon filter and repeater functionality
- Circular polarized 900 MHz and 2.4 GHz antennas
- 5V/1A Operation
- Option for external omni-directional antenna



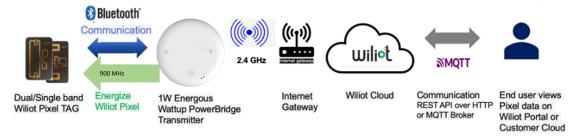
2 Characteristics

Specification	Description		
Supported products	Wiliot Single band IoT Pixels		
	Wiliot Dual band IoT Pixels		
Energizing*	Up to +30 dBm in 900 MHz band		
	Up to +20 dBm in 2.4 GHz band		
Echo function*	Scan for Wiliot beacons, filter non-Wiliot BLE beacons, and re-broadcast		
Antennas	Circular polarized Sub-1 GHz and 2.4 GHz		
	External optional omni-directional 900 MHz and 2.4 GHz		
Typical antenna gain	Sub-1 GHz: Dual 2 dBi linear	2.4 GHz: Dual 2.5 dBi linear	
	Sub-1 GHz Dipole antenna: 2 dBi	2.4 GHz Dipole antenna: 4.5 dBi	
Internal antenna 3 dB	 Sub-1 GHz: ±35°	2.4 GHz: +35°	
beam width	3ub-1 GHz. 133	2.4 GHZ. ±55	
LED indicators	Echo LED: blue LED blinks = Wiliot Pixel Packets are echo'd		
	Energizing LED: white LED on = bridge is energizing		
	Blink action: blue and white LEDs blink rapidly = bridge receives blink		
	action		
	Keep alive: Echo LED blinks 3 times every 30 seconds = transmission of management packets by bridge if no Pixel Packets are being sent Advertisement mode (BLE services): constant Echo LED = bridge is in		
	Advertisement mode 30 seconds after wake up and can be connect for		
	BLE services		
Software updates	Via OTA from Wiliot management portal		
Power supply	5V/1A via USB-C connector		
Certifications	FCC Part 15, ISED (Canada), EU, UK		
Operating temperature	-20°C ~ +70°C		
Dimensions	15.4 cm diameter, 2.6 cm thick		

^{*}Programmable from Wiliot Management portal

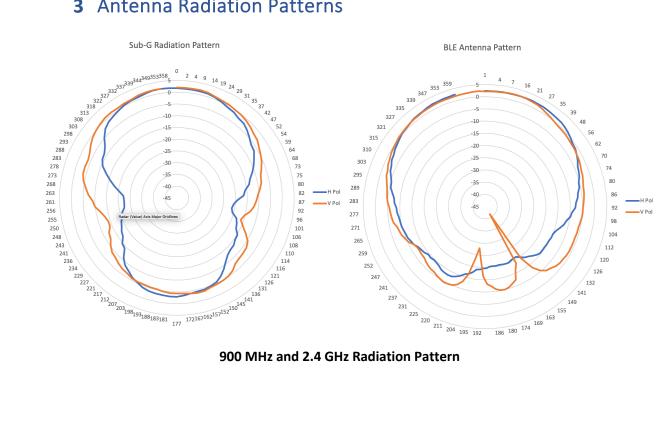
pg. 1 version 1.0





1W WattUp® Power Bridge within the Works with Wiliot® Ecosystem

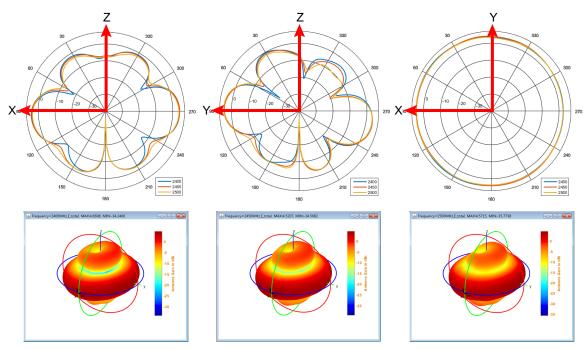
Antenna Radiation Patterns



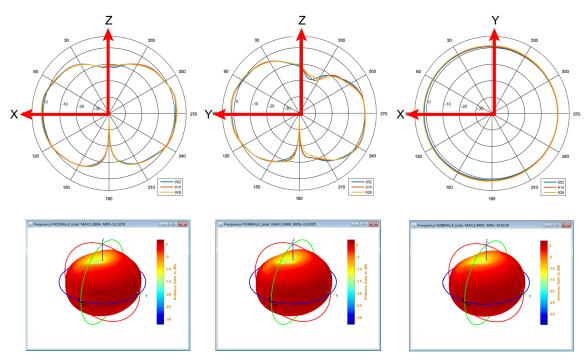
900 MHz and 2.4 GHz Radiation Pattern

version 1.0 pg. 2





2.4 GHz Omni-Directional Radiation Pattern



900 MHz Omni-Directional Radiation Pattern

pg. 3 version 1.0



4 Operational Range

The WattUp PowerBridge energizes Pixels over a distance. Packets received from Pixels are rebroadcast by the PowerBridge at a higher power level; this is called *Echoing*. The distance over which Pixels can be energized is defined as *Energizing Range* and the distance over which the rebroadcast packet can be received is defined as *Echo Range*. This allows Pixel deployments to be meshed, with fewer gateways and "dead zones". Being an RF technology, the operating environment plays a critical role in determining the range; the following data is reported for nominal, over-the-air conditions.

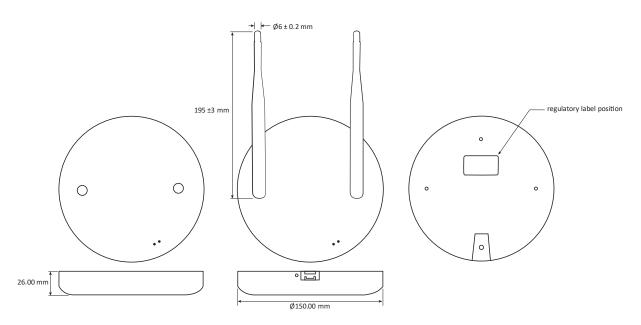
loT Pixel	Energizing Range*	Echo Range
(single band) 2.4 GHz harvesting band	3 to 5 meters	10 to 15 meters
(dual band) 915 MHz harvesting band	10 to 15 meters	10 to 15 meters

^{*}Energizing range may vary by SKU.

5 Pacing

PowerBridge can reduce the amount of over-the-air traffic and throttle the amount of data pushed to the cloud. This feature is known as *Pacing* and refers to how often data packets received from Pixels are echoed by the bridge which is programmable via the Wiliot management portal.

6 1W WattUp PowerBridge Diagram



pg. 4 version 1.0



7 Regulatory Certification

The following countries are covered by 900 MHz band versions regulatory certification:

- US
- Canada
- United Kingdom
- European Union

Contact

support@energous.com T: (408) 963-0200

pg. 5 version 1.0



8 Part Number Information

Part Number	Description
TBD	TBD

pg. 6 version 1.0



9 Revision History

Version #	Date	Description of Changes
Version 1.0	07/25/23	-Initial release

pg. 7 version 1.0